

### **SB5200**

**Technical Data** Data Sheet N0094, Rev. A RoHS

# **DO-201AD**

### **Features**

**SB5200 SCHOTTKY RECTIFIER** 

- **Schottky Barrier Chip**
- Guard Ring Die Construction for Transient Protection
- **High Current Capability**
- Low Power Loss, High Efficiency
- **High Surge Current Capability**
- For Use in Low Voltage, High Frequency Inverters, . Free Wheeling, and Polarity Protection Applications
- This is a Pb Free Device •
- All SMC parts are traceable to the wafer lot •
- Additional testing can be offered upon request

### **Circuit Diagram**



### **Applications**

- Switching power supply
- Converters
- **Free-Wheeling diodes**
- **Reverse battery protection**
- **Disk drives**
- **Battery charging**

### Maximum Ratings:

Characteristics	Symbol	Condition	Max.	Units
Peak Repetitive Reverse Voltage Working Peak Reverse Voltage DC Blocking Voltage	V <sub>RRM</sub> V <sub>RWM</sub> V <sub>R</sub>	-	200	V
Average Rectified Forward Current	I <sub>F (AV)</sub>	50% duty cycle @T <sub>A</sub> =105°C, rectangular wave form	5	А
Peak One Cycle Non-Repetitive Surge Current	I <sub>FSM</sub>	8.3 ms, half Sine pulse, $T_C$ =25°C	120	А

### Electrical Characteristics:

Characteristics	Symbol	Condition	Тур.	Max.	Units
Forward Voltage Drop*	V <sub>F1</sub>	@ 5A, Pulse, T <sub>J</sub> = 25 °C	0.85	1.10	V
	V <sub>F2</sub>	@ 5A, Pulse, T <sub>J</sub> = 125 °C	0.74	0.90	V
Reverse Current*	I <sub>R1</sub>	$@V_R$ = Rated V <sub>R</sub> , Pulse, T <sub>J</sub> = 25 °C	0.0002	1	mA
	I <sub>R2</sub>	$@V_R$ = Rated V <sub>R</sub> , Pulse, T <sub>J</sub> = 125 °C	0.05	7.0	mA
Junction Capacitance	Ст	@V <sub>R</sub> = 5V, T <sub>C</sub> = 25 °C f <sub>SIG</sub> = 1MHz	150	200	pF
Series Inductance	Ls	Measured lead to lead 5 mm from package body	8.0	-	nH
Voltage Rate of Change	dv/dt	-	-	10,000	V/μs

\* Pulse width < 300 µs, duty cycle < 2%

- China Germany Korea Singapore United States •
- http://www.smc-diodes.com sales@ smc-diodes.com •



Technical Data Data Sheet N0094, Rev. A

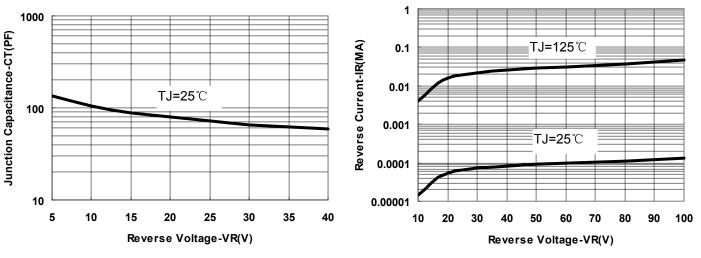


RoHS 🗭

# **Thermal-Mechanical Specifications:**

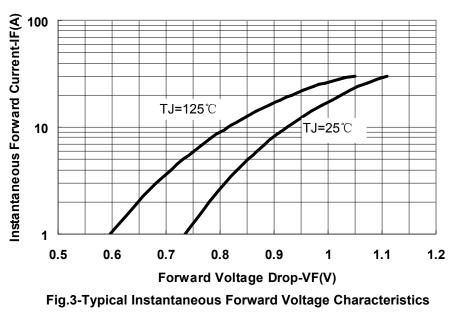
Characteristics	Symbol	Condition	Specification	Units
Junction Temperature	TJ	-	-55 to +150	°C
Storage Temperature	T <sub>stg</sub>	-	-55 to +150	°C
Typical Thermal Resistance Junction to Ambient	$R_{ heta JA}$	DC operation	10	°C/W
Approximate Weight	wt	-	1.02	g

# **Ratings and Characteristics Curves**









- China Germany Korea Singapore United States •
- http://www.smc-diodes.com sales@ smc-diodes.com -

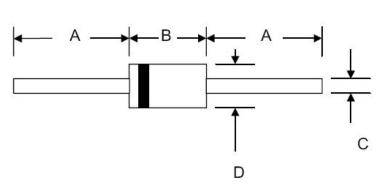


### SB5200

Technical Data Data Sheet N0094, Rev. A



### **Mechanical Dimensions DO-201AD**



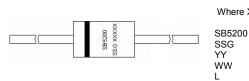
SYMBOL	Millim	neters	Inches	
SYMBOL	Min.	Max.	Min.	Max.
А	25.4	-	1.000	-
В	8.50	9.50	0.335	0.374
С	1.2	1.3	0.048	0.052
D	5.0	5.6	0.197	0.220

# **Ordering Information**

Device	Package	Shipping	
SB5200	DO-201AD	1250noo / tono	
	(Pb-Free)	1250pcs / tape	

For information on tape and reel specifications, including part orientation and tape sizes, please refer to our tape and reel packaging specification.

# Marking Diagram



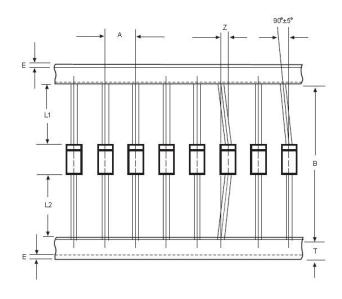
Where XXXXX is YYWWL

- = Part Name
- = SSG = Year

= Week

= Lot Number

# **Carrier Tape Specification DO-201AD**



SYMBOL	Millimeters		
	Min.	Max.	
A	9.50	10.50	
В	50.9	53.9	
Z	-	1.20	
Т	5.60	6.40	
E	-	0.80	
IL1-L2I	-	1.0	



### Technical Data Data Sheet N0094, Rev. A



**SB5200** 

### DISCLAIMER:

1- The information given herein, including the specifications and dimensions, is subject to change without prior notice to improve product characteristics. Before ordering, purchasers are advised to contact the SMC - Sangdest Microelectronics (Nanjing) Co., Ltd sales department for the latest version of the datasheet(s).

2- In cases where extremely high reliability is required (such as use in nuclear power control, aerospace and aviation, traffic equipment, medical equipment, and safety equipment), safety should be ensured by using semiconductor devices that feature assured safety or by means of users' fail-safe precautions or other arrangement.

3- In no event shall SMC - Sangdest Microelectronics (Nanjing) Co., Ltd be liable for any damages that may result from an accident or any other cause during operation of the user's units according to the datasheet(s). SMC - Sangdest Microelectronics (Nanjing) Co., Ltd assumes no responsibility for any intellectual property claims or any other problems that may result from applications of information, products or circuits described in the datasheets.

4- In no event shall SMC - Sangdest Microelectronics (Nanjing) Co., Ltd be liable for any failure in a semiconductor device or any secondary damage resulting from use at a value exceeding the absolute maximum rating.

5- No license is granted by the datasheet(s) under any patents or other rights of any third party or SMC - Sangdest Microelectronics (Nanjing) Co., Ltd.

6- The datasheet(s) may not be reproduced or duplicated, in any form, in whole or part, without the expressed written permission of SMC - Sangdest Microelectronics (Nanjing) Co., Ltd.

7- The products (technologies) described in the datasheet(s) are not to be provided to any party whose purpose in their application will hinder maintenance of international peace and safety nor are they to be applied to that purpose by their direct purchasers or any third party. When exporting these products (technologies), the necessary procedures are to be taken in accordance with related laws and regulations..

http://www.smc-diodes.com - sales@ smc-diodes.com -